## mango.premium 1242

#### Model Code F5696

date of issue 11-03-24 revision 00 revision of 22-04-24 (the present replaces any previous versions)

Designer: centro studi interno

**Structure:** pinewood, masonite, multilayer, and plywood covered with ecological polyurethane foam covered with 100% polyester layer. Backrests rest on a metal mechanism\*.

Spring system: elastic webbing.

**Seat Padding:** in ecological polyurethane foam covered with 100% polyester padding.

**Back Padding:** backrests and lumbar supports in ecological polyurethane foam covered with 100% polyester padding.

**Arm Interior:** in ecological polyurethane foam covered with 100% polyester padding.

Removability: not available

**Sewing:** coverings are feasible with tone-on-tone stitching or, upon request, with contrast stitching in the colors available. Cuts on leather coverings differ from cuts on fabric coverings.

**Mechanisms:** \*the model is equipped with manually adjustable backrests so, that the seat depth can be increased by 42 cm. An additional mechanism inside the backrests allows the headrest area to be tilted forward (this mechanism is not included in versions DN8/DN9). The total depth of the model with backrests positioned outward is 147 cm.

**Standard feet:** antique bronze painted metal feet PM995, h. 15 cm. Alternatively, it is possible to choose among the standard finishes available on the sample book. The sample book also includes "special" finishes available with a price upcharge, subject to production approval. Some versions may be equipped with hidden feet with a supporting structural function.





#### Density of seat and back kg/cbm (±5%) (1)

Markets	Seat	Back
I	35 Medium	27
D - NL - CH	35 sostenuto hard	28 hard
USA - California	35 soft	27 soft
GB	37 fire retardant	31 fire retardant
Others	35 Medium	27

(¹¹)Density: volume mass apparently determined on materials without any kind of covers and according to the UNI EN ISO 845 regulations. Indicated values refer to production averages; the Company reserves the right, if needed, to make changes to the declared technical characteristics. Before use, it is advisable to look at the SAFETY INFORMATION TECHNIQUE for into regarding use and protection of people and of the environment, in compliance with existing EEC regulations.

#### Coverings

	suggested	not suggested	not possible
thick leathers	✓		
thin elastic leathers	✓		
natural leathers	✓		
fabric*	✓		
microfibre*	✓		
leather + split			✓
DeLuxe*			✓
multi colour**	✓		
multi-category**	✓		
multi covering**			✓

Please note: for not removable models, only one colour fabric covers are available.

<sup>\*</sup> Deluxe, Fabrics and microfibers are not available for the U.K. - USA/CA - IE market



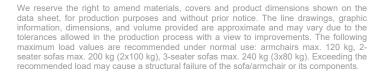
### Feet



### PM995



#### Ottoman

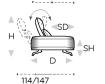




# mango. premium 1242



L Length - H Height - D Depth - SH Seat Height - SD Seat Depth Dimensions refer to maximum sizes of the version with closed mechanism (where available). 58/100













dimensions

L 220 H101 **D**114 **SH**45 **SD**58 Description tilt back 3-seater

L 240 H101 D114 SH45 SD58 BS6 tilt maxi 3-seater L 110 H101 D114 SH45 SD58 AH0 tilt rhf chair

L 110 H101 D114 SH45 SD58 L 120 H101 D114 SH45 SD58 AU0

tilt Ihf chair

tilt maxi rhf chair













L 120 H101 D114 SH45 SD58 tilt maxi lhf chair





L 180 H101 D114 SH45 SD58 AU4 tilt rhf 3 seater

L 180 H101 D114 SH45 SD58 AU5 tilt lhf 3 seater

L 200 H101 D114 SH45 SD58 BS7

tilt maxi rhf 3seater





seater



L 70 H101 D114 SH45 SD58 Q69 armless tilt chair



L 80 H101 D114 SH45 SD58 AZ2 tilt maxi armless chair



L 140 H101 D114 SH45 SD58 QB0 tilt armless 3-



L 160 H101 D114 SH45 SD58 BS9 tilt maxi armless

L 120 H101 D114 SH45 SD58

BS4



L 120 H101 **D**114 **SH**45 **SD**58 tilt lhf



L 130 H101 D114 SH45 SD58 tilt rhf mer. arml. maxi chr



L 130 H101 **D**114 **SH**45 **SD**58 tilt lhf mer. arml.



L 153 H101 D162 SH45 SD58 rhf merid.special



H101 D162 SH45 SD58 Ihf merid.special



L 110 H101 D144 SH45 SD88 tilt rhf chaise

➡ fold following the dotted line ➡





# mango. premium 1242



L Length - H Height - D Depth - SH Seat Height - SD Seat Depth
Dimensions refer to maximum sizes of the version with closed mechanism (where available).

58/100

114/147

dimensions

Description



L 110 H101 D144 SH45 SD88 tilt Ihf chaise



L 120 H101 D144 SH45 SD88 tilt maxi rhf



L 120 H101 D144 SH45 SD88 tilt maxi lhf

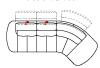


L 127 H101 D127 SH45 SD58



L 80 H45 D80 SH- SD-

AU5+DN8



BL9+BL8

L 333 H101 D162 SH45 SD58 au5 + dn8

L 260 H101 D114 SH45 SD58 WG9 bl8 + bl9

➡ fold following the dotted line ➡



# mango.premium 1242

## **Model Code F5696**

date of issue 11-03-24 revision 00 of 22-04-24 (the present replaces any previous versions)



**Multicover (combination of different materials)  YES NO				**Multicolor (different colors belonging to the same material)				YES	NO			
1st cover	SPLIT	LEATHER	FABRIC	MICROFIBER		1st color	SPLIT	LEATHER	FABRIC	MICROFIBER		
2nd cover	SPLIT	LEATHER	FABRIC	MICROFIBER		2nd color	SPLIT	LEATHER	FABRIC	MICROFIBER		
3rd cover	SPLIT	LEATHER	FABRIC	MICROFIBER		3rd color	SPLIT	LEATHER	FABRIC	MICROFIBER		
			**Mult materi	icategory (differen al)	t categor	ies belonç	ging to t	he same	YES NO			

Also available in multicolor: 1st color (fabric/microfiber) seats and armrests; 2nd color (fabric/microfiber) backrests and lumbar supports.

