giano.premium 1211

Model Code F5654

date of issue 07-11-22 revision 01 revision of 20-12-23 (the present replaces any previous versions)

Designer: Bernard Masson.

Structure: pinewood, multilayer and plywood covered with polyurethane

foam.

Spring system: elastic webbing

Seat Padding: in ecological polyurethane foam, covered with 100%

polyester padding

Back Padding: in ecological polyurethane foam, covered with 100%

polyester padding

Arm Interior: in ecological polyurethane foam, covered with 100%

polyester padding

Removability: not available

Mechanisms: electric recliner versions equipped with electrically liftable headrests and electrically powered recliner mechanisms, that can be adjusted independently by means of a touch-pad positioned underneath the backrests. Manually liftable headrests on recliner versions with manual headrests and on fixed (non-reclining) versions. The depth of the model with open recliner is 146 cm. The height of the model with lift-up headrests is 91 cm.

Standard feet: metal feet, h 14 cm, with standard matt black finish. Alternatively, it is possible to choose among the following finish options: graubraun or antique bronze. Finish options: titanium, copper, champagne, shiny metal and satinized metal are available with a price upcharge, subject to production approval. Some versions may be equipped with hidden feet with a supporting structural function.

Optional feet: coal black colored beech-wood PL2280 on armrest sides, PL2281 front feet on versions 410/420 and 601/602, h 14 cm. Alternatively, it is possible to choose among the standard finishes available on the sample book. All optional feet are available with a price upcharge.





Density of seat and back kg/cbm (±5%) (1)

Markets	Seat	Back	
1	35 Medium	27	
D - NL - CH	35 SOSTENUTO hard	28 hard	
USA - California			
GB	37 fire retardant	31 fire retardant	
Others	35 Medium	27	

(1)Density: volume mass apparently determined on materials without any kind of covers and according to the UNI EN ISO 845 regulations. Indicated values refer to production averages; the Company reserves the right, if needed, to make changes to the declared technical characteristics. Before use, it is advisable to look at the SAFEY INFORMATION TECHNIQUE for info regarding use and protection of people and of the environment, in compliance with existing EEC regulations.

Coverings

	suggested	not suggested	not possible
thick leathers	✓		
thin elastic leathers	✓		
natural leathers	✓		
fabric*	✓		
microfibre*	✓		
leather + split	✓		
DeLuxe*			✓
multi colour**			✓
multi-category**			✓
multi covering**			✓

Please note: for not removable models, only one colour fabric covers are available

^{*} Deluxe, Fabrics and microfibers are not available for the U.K. - USA/CA - IE market



Feet







PM2251



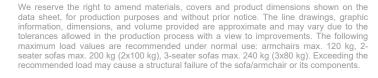




PL2280

PL2281







Model Code F5654

Technical Sheet Revision 01

giano. premium 1211

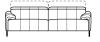


L Length - H Height - D Depth - SH Seat Height - SD Seat Depth Dimensions refer to maximum sizes of the version with closed mechanism (where available).













dimensions

version code

Description

L 180 H76 D105 SH44 SD57

L 200 H76 D105 SH44 SD57

L 220 H76 D105 SH44 SD57

L 90 H76 D105 SH44 SD57 B68

L 90 H76 D105 SH44 SD57

B69



1 90 H76 D105 SH44 SD57

rhf el.rec.mini



1 90 H76 D105 SH44 SD57

Ihf el.rec.mini



1 90 H76 D105 SH44 SD57

rf el.rec.mini



1 90 H76 D105 SH44 SD57

lhf el.rec.mini



L 100 H76 D105 SH44 SD57

1 right arm facing chair



L 100 H76 D105 SH44 SD57

1 left arm facing



L 100 H76 D105 SH44 SD57 D86



L 100 H76 D105 SH44 SD57



L 100 H76 D105 SH44 SD57



L 100 H76 D105 SH44 SD57



H76 D105 SH44 SD57

rhf maxi chair



H76 D105 SH44 SD57

Ihf maxi chair



L 110 H76 D105 SH44 SD57 D88

rhf el.rec.maxi ch.man.hrest



L 110 H76 D105 SH44 SD57

Ihf el.rec.maxi ch.man.hrest



L 110 H76 D105 SH44 SD57

1raf maxi chair



L 110 H76 D105 SH44 SD57

1laf maxi chair



L 183 H76 D105 SH44 SD57

1 right arm fac.2



L 183 H76 D105 SH44 SD57

1 left arm fac. 2

fold following the dotted line



giano. premium 1211



L Length - H Height - D Depth - SH Seat Height - SD Seat Depth Dimensions refer to maximum sizes of the version with closed mechanism (where available).



dimensions

Description



H76 D105 SH44 SD57



H76 D105 SH44 SD57



man.headr.el.rec.rhfman.headr.el.rec.lhf



H76 D105 SH44 SD57 G07

Ihf 2 1/2 seater



L 203 H76 D105 SH44 SD57 310

1right arm facing



L 203 H76 D105 SH44 SD57

1left arm facing 3



L 203 H76 D105 SH44 SD57



L 203 H76 D105 SH44 SD57

man.headr.el.rec.rhfman.headr.el.rec.lhf



L 203 H76 D105 SH44 SD57

1rgt arm fac.3str



L 203 H76 D105 SH44 SD57

1lft arm fac.3str



L 100 H76 D165 SH44 SD117

chaise lon.rhf



L 100 H76 D165 SH44 SD117

chaise lon.lhf



L 110 H76 D165 SH44 SD117 601

maxi chaise



L 110 H76 D165 SH44 SD117

maxi chaise on.lft arm fac



L 166 H76 D105 SH44 SD57

2 1/2 seater with



L 186 H76 D105 SH44 SD57

3 str with no

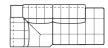




L 113 H76 D113 SH44 SD57

040

square corner



L 245 H76 D113 SH44 SD57

sq.cor.chr.sq.mer.



L 245 H76 D113 SH44 SD57

sq.cor.chr.sq.mer.left



